

Migen Leads GROUP GUIDE: COLLEGE

PROMOTING LIFE-AFFIRMING CHOICES THAT EMPOWER WOMEN!



MiGen Leads Coordinator - Jazlyn Bailey | Email: jbailey@rtl.org | Phone: (616) 532-2300




TABLE OF CONTENTS

- Overview
- **2** Starting a Group
- **3** First Meeting Agenda
- **4** General Rules
- **5** Meeting Recommendations
- **6** Officers
- **7** Fundraising/Activities
- **9** Keep it Going
- **10** Flyer Template
- **Resources**

OVERVIEW

MiGen Leads is a broad group of students from all backgrounds and walks of life committed to advocating for a choice for life and supporting women in need. As the student and young adult outreach arm of Right to Life of Michigan (RLM), we adhere to the RLM Mission Statement and Goals found at RTL.org and seek to build a culture in which all life is welcomed, valued and supported.



Right to Life of Michigan (RLM), our 83 affiliates, MiGen Leads groups across the state, and thousands of volunteers from all walks of life seek to build a society which welcomes and supports life at all stages.

With life advocates and volunteers in every community, extensive educational resources, and long-standing partnerships with many of the state's approximately 100 Pregnancy Resource Centers, RLM aims to be a lifeline to you and your community. We offer resources, staff experts, and volunteers committed to help you build a practical path forward bringing hope and happiness in making a choice for life.

The broad life ethic upon which we draw characterizes the great movements of history and represents the best of humanity. It invites us to reject the failed, dangerous ideologies which suggest individual or societal ills are born from "the other" – "the other" race, religion, gender, ethnicity...or stage in life. This ethic has given us hope and led us to victory on behalf of the oppressed in otherwise dark hours. And, today, this same life ethic thrives throughout communities, schools, and churches in our state.

We are here to stand with you. No one in Michigan should feel they are alone when faced with a decision for life: a personal decision, a consideration to help a friend, a hope to educate your school or community or just a question to learn more. We aim to walk alongside you.

We are committed to affirming the best of our movement's traditions, to peacefully advocating for the right to life of all in our human family, to closing gaps that may exist between principles and practices, while facing, with vision and determination, the challenges presented to women today. We do this through education and training sessions, community events, legislation, and political activism.

Your humanity and the humanity of the frightened woman or girl and her growing unborn child, or the disabled neighbor or family friend, or the frail grandmother or terminally ill husband is not in question. May we achieve a society in which our choices reflect this beautiful reality.

STARTING A GROUP

For any questions and guidance setting up your group, please contact Jazlyn Bailey, Right to Life of Michigan's MiGen Leads Coordinator, at jbailey@rtl.org or (616) 532-2300.



BUILD A CORE TEAM. . Every club needs a solid foundation to be successful. The core group members must be dedicated the mission of Right to Life of Michigan, as well as volunteering and serving in leadership roles. Groups will not stay active without key members staying involved. This core group should be at least five people who bring a range of skills and motivation.



MAKE IT OFFICIAL. You will need to find a faculty member to be your faculty sponsor (advisor). They will help you coordinate with your school. You will also need to become recognized as a club by your school. This includes going to your student center and asking how this process works since it differs by school.

3

SCHEDULE A MEETING. Once you have your core group organized and an advisor you can schedule your first meeting. The best meeting time will be weeknights between 6-8 p.m. for college students. Your meeting should not exceed one hour in length. Pick a time and a location (your advisor can help with this). Advertise your meeting by putting up flyers and by word of mouth. A sample flyer can be found on page 11 of this guide. If you have a college newspaper or student affairs page, this is a good place to share the meeting time and location.


FIRST MEETING AGENDA

- Sign up sheet
- Introductions/Ice breaker
- What is MiGen Leads?
- Mission Statement (RLM)
- 📃 About Us
- Values
- Next Steps
- Brainstorm events/ activities of interest
 - Meeting #2 plans (date/location/time)

NOTES:

Reminders:

- Do not exceed one hour
- Remind others of light refreshments available
- Agree on day/time/location to meet every week



GENERAL RULES

MEMBERSHIP

Membership in this club is open to any student attending the school committed to our mission. Members are expected to behave in a respectful and appropriate manner at all times during club activities.

ATTENDANCE

Members are encouraged to attend all meetings and events. Club officers should to be present at all meetings and events. You should let people know this during elections to avoid conflicts in the future. Your advisor should be present at every meeting.

FLYERS AND MATERIALS

Flyers and other materials for the public need to come from RLM. If you have a suggested design template you would like to see available, please contact the MiGen Leads Coordinator who is located in our State Office (Grand Rapids). If you have a flyer you created, you can email it to the MiGen Leads Coordinator for approval to use in public settings. Social media created by your MiGen Leads group to represent your club should also be consistent with RLM's policies and message.

RLM does not encourage the use of graphic photography (victim imagery) in public settings where young children can view them and where people are not warned about them. We do this out of respect for others. Please contact your MiGen Leads Coordinator if you think these photos would be acceptable in a certain situation and advice will be given.

MEETING RECOMMENDATIONS

GETTING STARTED

Your first meeting will be led by the MiGen Leads Coordinator.

After your kickoff meeting, schedule meetings for the remainder of the academic year at a regular occuring time. Figure out a day, time and location that works consistently to meet every other week. If your group is highly active, consider meeting every week. After the day, time and location are chosen, you can then promote your club on flyers around your high school to recruit new members. On these flyers, make sure to include your club name, time, date, and location of the meeting. Note that refreshments will be available.

SCHOOL YEAR MONTHS

These months should be filled with prolife speakers, videos, movies, educational presentations, and events you put together. It is important to stay involved with your location RLM affiliate. There are always big events in the fall to attend such as your local affiliate's Focus on Life dinner, the new March for Life in Lansing, the March for Life in D.C., prolife conferences, and other educational events. The MiGen Leads Coordinator will update you in the monthly meeting about what is going on around you and statewide.

DURING THE SUMMER

During the summer, school won't be in session, but MiGen Leads challenges you to keep your group active in some way. A schedule of events can be found on rtl.org.

CONSISTENCY IN MEETINGS

A general rule for meetings is to keep them at or under one hour long. You should provide light refreshments at meetings when possible. Ideally, the whole year is planned out in advance including meetings and events. At first, you may only have a month schedule in advance. As your club grows, it is important to keep working on a consistent schedule for the year.

OFFICERS

Many groups need more than just one leader to accomplish their goals. If you have a large enough group you should consider having other officers or board members. These officers should be reliable members of your core group who can help the entire school year. Give your officers their own defined responsibilities.



PRESIDENT

Announces and advertises meetings. The president creates and distributes the agenda for all general meetings. Presides over meetings and provides leadership to the group. The president is in charge of communication with the MiGen Leads Coordinator and the local RLM affiliate.



VICE PRESIDENT

Performs the duties of the president in their absence. Gives advice to the president on overall group leadership.



SECRETARY

Takes notes at meetings. Keeps a folder of all group records. Assists other officers as needed.



TREASURER


Keeps a record of the group's income and expenses. Helps organize fundraising needed.

ELECTION

Officers can be all elected, or you can hold an election for just president and have him or her appoint the officers.

Elections should be held before the end of the school year to give leaders time to plan and train over the summer vacation. Holding elections at the beginning of the school year could make your group lose valuable time during a busy season while leaders are found, and attendance could suffer.

Because students graduate and will leave the group, it is important that officers should always be looking for replacements and training other members to help with their tasks.



FUNDRAISING & ACTIVITIES

- Diaper Drive
- Tabling
- Chalking + Rock Painting
- Car Wash
- National Prolife T-shirt Week
- Fun Cards for Nursing Homes
- Bake Sale
 - Food/Beverage Stand
- Book Drive to Donate to a Local Daycare
 - Yard Work/Shoveling for Elderly
- Prolife Day of Silent Solidarity

Make sure you explain to people how MiGen Leads will be using the donations.

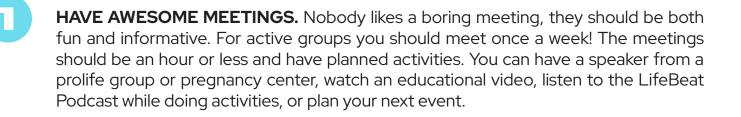
ADDITIONAL ACTIVITIES

- Make prolife signs
- Show prolife movies
- Write letters to nursing homes
- Collect diapers daycares or moms
- Sidewalk discussions
- Volunteer at a PRC
- Make a "blessing bag"
- Volunteer at a local nonprofit
- Walk elderly people's dogs
- Take donations for a homeless shelter
- Host a baby shower
- Collect donations Veteran's Home
- Invite a prolife speaker
- Watch a prolife webinar
- Volunteer with local affiliate
- Sponsor a child in need
- Donate Foster Closet of Michigan
- Collect and donate toys for children
- Help an elderly person with groceries
- Help in your school ASD class

- Host booth at school event
- Plant a community garden donate
- Volunteer at a prolife church
- Food pantry donations
- Support a pregnant student
- Donate to domestic violence shelters
- Wellness bags for homeless
- Read prolife books to children
- Contact reps about local issues
- Teach how to register to vote
- Donate to children in hospitals
- Birthday cards for shelters
- Volunteer for Special Olympics
- Lunch to homeless
- Prayer gathering for other students
- Mother's Day cards to nursing homes
- Donate games to a classroom
- Donate necessities to foster families
- Hot chocolate handout
- Attend affiliate dinner

If you need help doing any events or need advice, contact Jazlyn Bailey at jbailey@rtl.org or (616) 532-2300

KEEP IT GOING



RECRUIT, RECRUIT, RECRUIT! All meetings should have sign up sheets for new members. Your members should always be proactive in growing your membership. By growing your base you have new members with fresh ideas to keep the club going when older members graduate.

Stand up and stand out to get new members. If you want to make a difference you have to be dedicated! Invite your friends who don't know if they are prolife or not.

3

KEEP MEMBERS INVOLVED. This will be one of your biggest challenges. Members need to be asked to help or volunteer regularly. Groups should always be doing something. You should ask new members about their interests and ways they would like to help.

Invite members to meet with officers who share similar interests. Whether the president does it or the officers split it up, they should keep in contact with all members regularly, it might be best to make a GroupMe for your club. If members haven't attended for awhile invite them back to a meeting or event.

You are not alone! Your MiGen Leads Coordinator and your local affiliate are always here to help you!



NEW CLUB Migen Leads

Promote life-affirming choices for women. Educate your school and community on prolife issues. Take part in service projects.

When:	Where:	

For more information contact:





EDUCATIONAL MATERIALS

Educational materials for tabling, printing and sharing are available at RTL.org. LifeNotes are very informative and would serve as great resources to keep in a binder kept by the secretary for printing and distributing. LifeNotes on our website cover all of the prolife topics. Fact sheets are available on all life issues. The educational resource centers below have materials on abortion, euthanasia, adoption, types of abortion, and other prolife topics. They also provide prolife books to check out.

EDUCATIONAL RESOURCE CENTERS

State Office 2340 Porter St. SW

Macomb

P.O. Box 901 Grand Rapids, MI 49509 (616) 532-2300

County 27417 Harper St. Clair Shores, MI 48081

(586) 774-6050

Wayne County 2010 Eureka Rd. Wyandotte, MI

48192 (734 282-6100 **Mid Michigan** Resource Center

233 N. Walnut St. Lansing, MI 48933 (517) 487-3376

CRISIS HOTLINE

The 1-800-57WOMAN number operated by CareNet offers 24/7 care to women facing unplanned pregnancies or a woman struggling with abortion.

MIGEN LEADS COORDINATOR

If you ever need help, you can contact the MiGen Leads Coordinator at the State Office. To find your local RTL affiliate you can go to RTL.org/affiliates.

Jazlyn Bailey | jbailey@rtl.org

(616) 532-2300 x5951